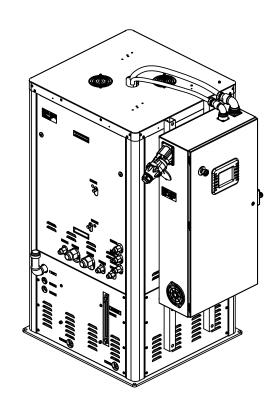
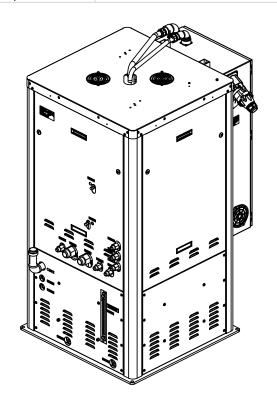


OPTION A CONTROL CABINET LOCATION

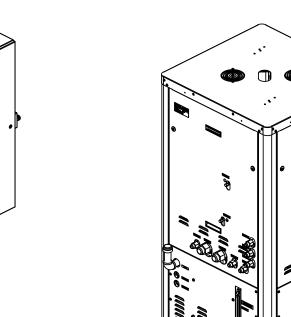


OPTION C CONTROL CABINET LOCATION

8



OPTION B CONTROL CABINET LOCATION



OPTION D CONTROL CABINET LOCATION REMOTE

PART # A9620007 SHOWN APPROXIMATE WEIGHT IS 2290.466 LBS.

	UNLESS OTHERWISE SPECIFIED DIMENSIONS ARE IN INCHES TOLERANCES ARE:	CAD GENERATED DRAWING, DO NOT MANUALLY UPDATE			BURGI ENGINEERS, LLC KALISPELL, MONTANA				
	FRACTIONS ± 1/64"	APPROVALS	DATE						
	ANGLES ±0*30' X ± .015 XX ± .010 XXX ± .005 KWY WIDTH +.002000 PATIERN NUMBER:	DRAWN LRG	11/11/20	11	14/11 GPM DUAL SUPPL VACUUM RETURN, OIL RECIRCULATING SYSTE				
		CHECKED DPB	11/11/20	11					
		APPR RCB	11/11/20	11					
		MATERIAL SEE BOM		Siz	DWG. NO	A962	0007		REV.
	DO NOT SCALE DRAWING			SC	CALE 1:12	CAD FILE:		SHT 2	OF 3
		_							

A9620007

ZONE REV.

7 6 5 4 3

